WHAT DO WE KNOW ABOUT SOURCES OF ULTRA HIGH ENERGY COSMIC RAYS?

Danilo Zavrtanik Pierre Auger Collaboration University of Nova Gorica Slovenia

7th International Summer School LET'S FACE CHAOS THROUGH NONLINEAR DYNAMICS Public evening lecture July 7, 2008

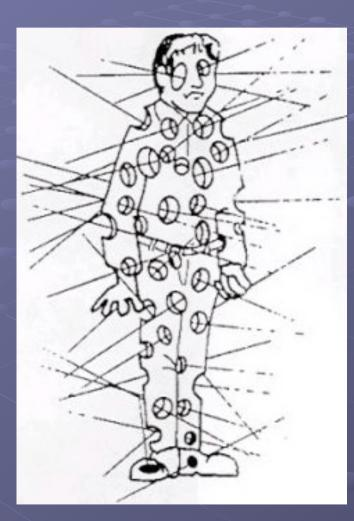
OUTLINE

Brief overview of UHECR
 P. Auger Observatory

 Experimental method
 Results
 Spectrum
 Arrival directions

 Conclusions

WARNING



During this lecture more than100.000 cosmic rays will hit each of your bodies!

HISTORY

Hess discovered CR 1912

Anderson discovered antimatter **1932** Auger discovered air showers **1938**

Fermi's theory of CR **1949**

Proposal of GZK cutoff 1966

AGASA high-energy event 1994

1927 CR seen in cloud chambers

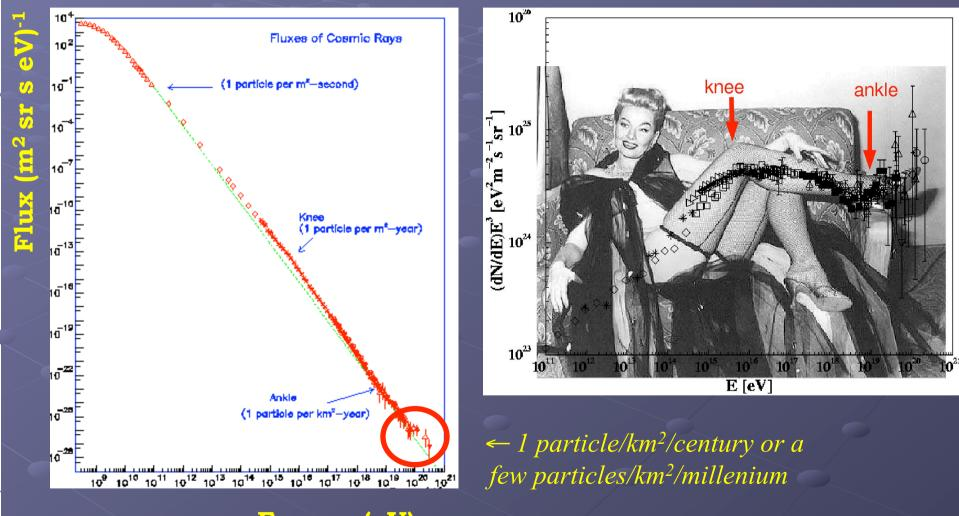
1937 Discovery of muon

1946 First air shower experiments

1962 First 10²⁰ eV CR detected

1991 Fly's Eye detected 3x10²⁰ eV CR1995 Pierre Auger Project

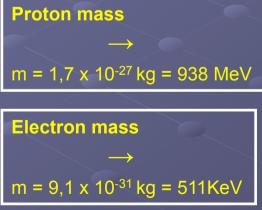
SPECTRUM



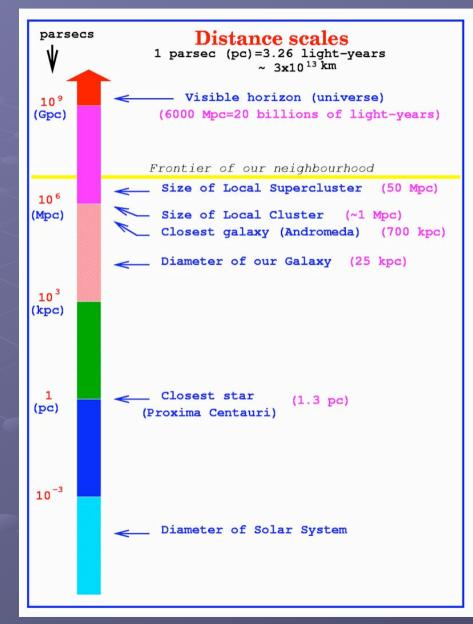
Energy (eV)


ENERGY SCALE





DISTANCES





QUESTIONS

What do we know about UHERCs?
 They exist!

What we don't know about UHERCs?
 Their production mechanism
 Their origin
 Their nature

POSSIBLE SOURCES

Top - Down Models

- Exotic Mechanisms
 - Decay of topological deffects
 - Relic monopoles
 - Etc.

• New Physics


- Supersymmetric particles
- Strongly interacting neutrinos
- Decay of massive new long lived particles
- Violation of LI
- Etc.

Models do not reproduce the measured flux which is too high !

POSSIBLE SOURCES

Bottom – Up (Astrophysical Acceleration Mechanisms)

- Diffusive shock acceleration in extended objects (Fermi shock acceleration)
- Acceleration in strong fields associated with accretion disks and compact rotating galaxies



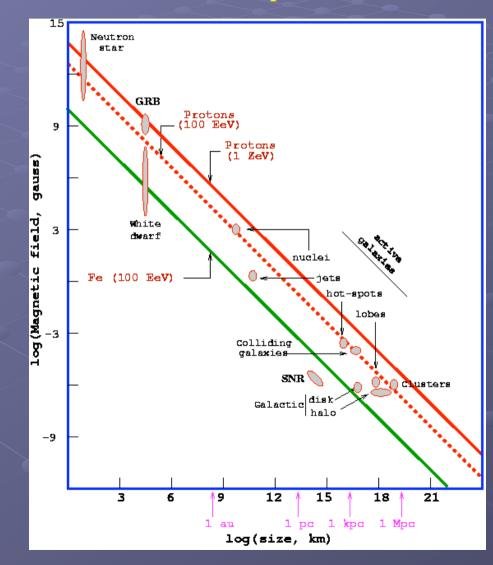
Colliding Galaxies NGC 4038 and NGC 4039 Hubble Space Telescope • Wide Field Planetary Camera 2

PRC97-34a • ST Scl OPO • October 21, 1997 • B. Whitmore (ST Scl) and NASA

Collision of galaxies NGC4038 and NGC4039 as seen by Hubble Space Telescope

LIMITS TO ACCELERATION

Hillas plot

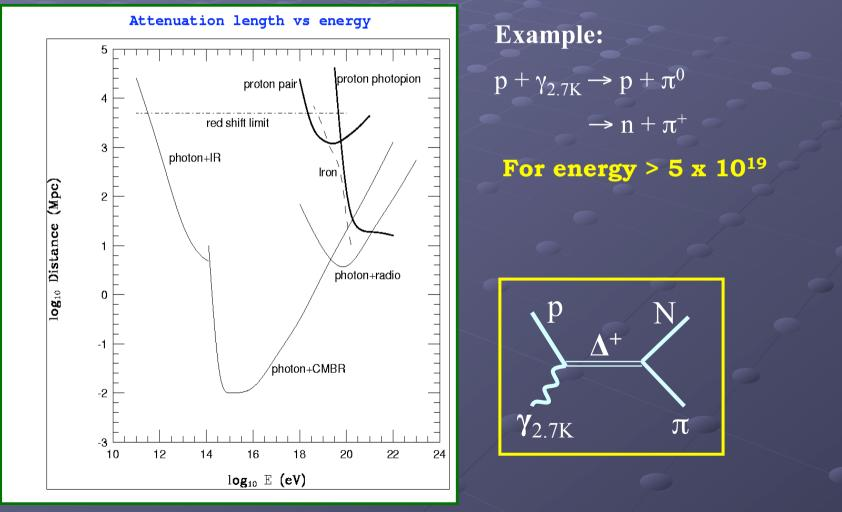


Maximal energy E_{max} ~ βZBL

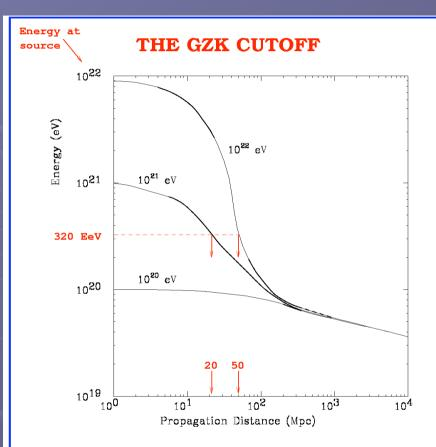
No good candidates for ZeV accelerators in the known Universe!

PROPAGATION

All known particles except neutrinos undergo interactions with Cosmic Microwave Background



PROPAGATION



Energy attenuation of protons

Protons: photopion threshold @ ~50 EeV Photons: pair production threshold @ ~200 TeV Nuclei: photodisintegration above 50 EeV Neutrinos: no problem!

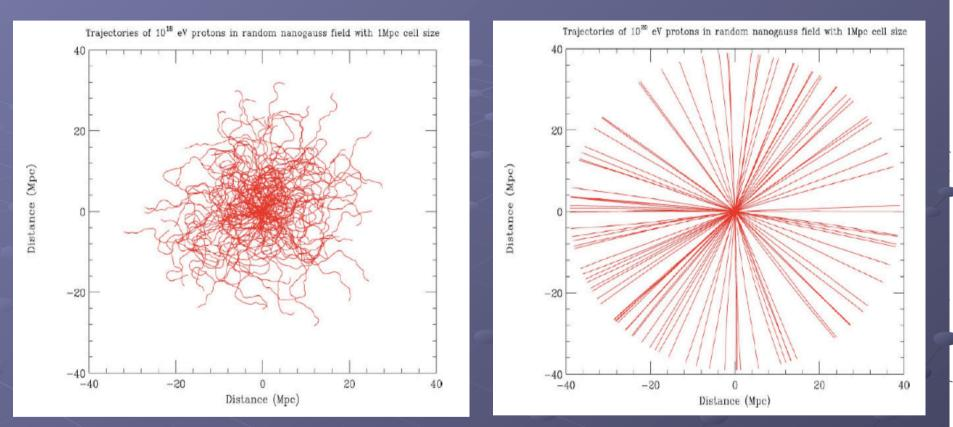
For E>100 EeV, the source must be within ~50 Mpc

Greisen-Zatsepin-Kuzmin Cut-off (Greisen '66, Zatsepin & Kuzmin '66)

> Particles > 5 x 10¹⁹ eV must be < 50 Mpc away

Size of the observable Universe ~ 4.000 MPc

MAGNETIC FIELD DEFLECTION



Above 100 EeV $\Delta \phi < 2^{0}$ - larger than experimental resolution!

A window to CR astronomy

EXPERIMENTS

PAST • Volcano Ranch, USA Scintillators • Haverah Park, UK Water Čerenkov • SUGAR, Australia Scintillators • Fly's Eye, USA Atmospheric Fluorescence • AGASA, Japan Scintillators, muon detectors

PRESENT

- Yakutsk, Russia
 - Scintillators, Atmospheric Čerenkov
- HiRes, USA
 - Atmospheric Fluorescence
- P. Auger, Argentina
 - Hybrid: Atmospheric Fluorescence, Water Čerenkov

FUTURE

- Telescope Array
 - Atmospheric Fluorescence, Scintillator Array
- AirWatch: OWL EUSO TUS
 - Atmospheric Fluorescence

PIERRE AUGER OBSERVATORY

A cosmic ray observatory designed for a high statistics study of The Highest Energy Cosmic Rays (10¹⁹ - 10²¹ eV) using

Two Large Air Shower Detectors

Colorado, USA (design and proposal in preparation)



Mendoza, Argentina (observatory fully operational)



P. AUGER COLLABORATION



P. AUGER OBSERVATORY

Science Objectives

• Cosmic ray spectrum above 10¹⁹ eV


- Shape of the spectrum in the region of the GZK feature
- Arrival direction distribution
 - Search for departure from isotropy point sources
- Composition
 - Light or heavy nuclei, protons, photons, neutrinos or exotics


Design Features

- High statistics (aperture > 7.000 km² sr above 10¹⁹ eV in each hemisphere)
- Full sky coverage with uniform exposure
- Hybrid configuration surface array with fluorescence detector coverage

EXPERIMENTAL TECHNIQUE

Measurement of extensive air showers






 $E = 10^{19} eV$

photons, electrons (99%), muons (1%) © Ground Array stations

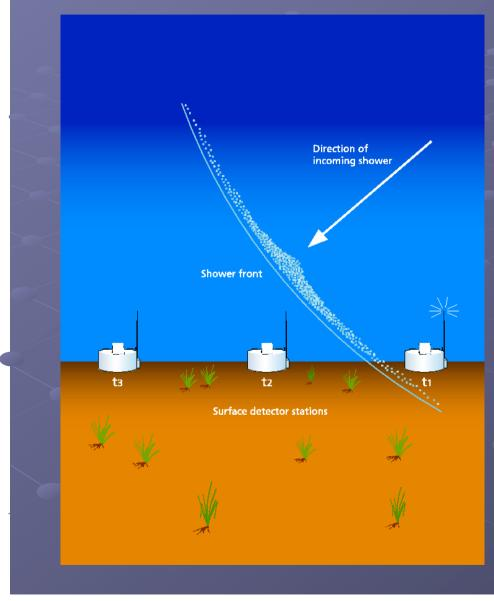
P. AUGER OBSERVATORY The Hybrid Design

Surface detector array + Air fluorescence detectors



- Nearly calorimetric energy calibration of the fluorescence detector transferred to the event gathering power of the surface array.
- A complementary set of mass sensitive shower parameters.
- Different measurement techniques force understanding of systematic uncertainties.
- Determination of the angular and core position resolutions.

SURFACE DETECTOR ARRAY



Event timing and direction determination

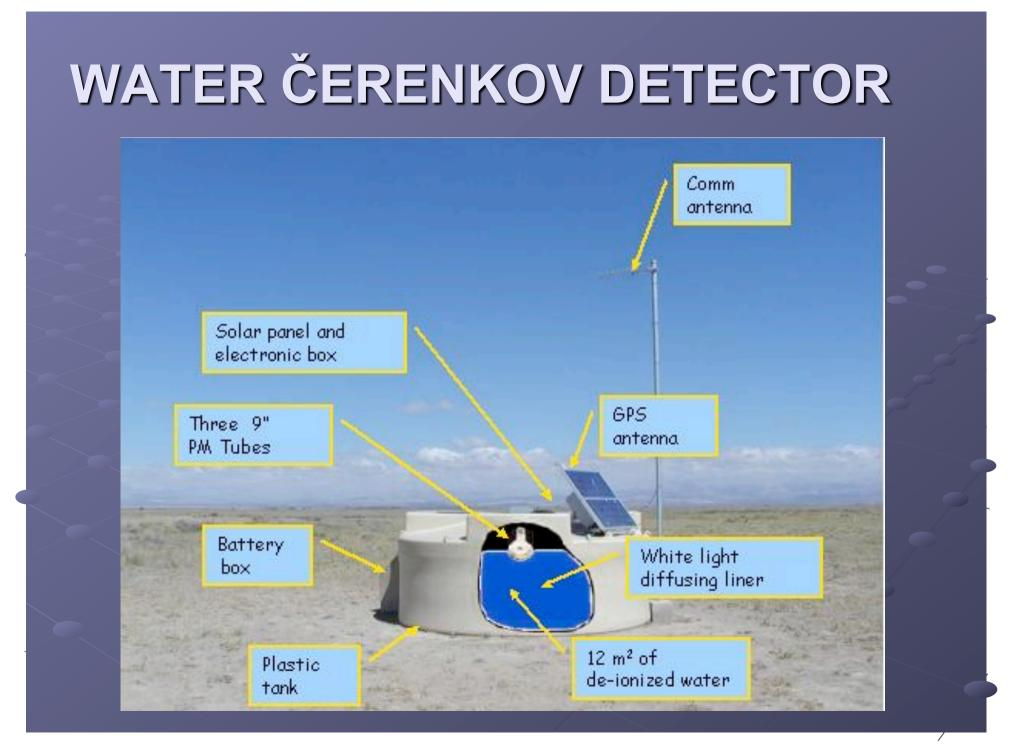
Shower timing Shower angle

■Particle density

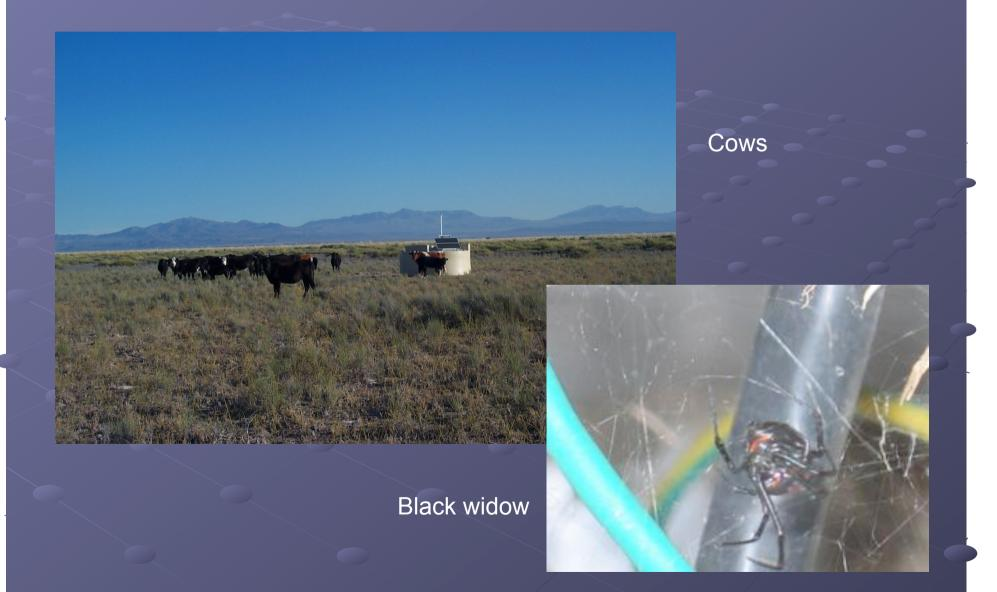
Shower energy

Muon number Measure ofPulse rise time

primary mass



WATER ČERENKOV DETECTOR




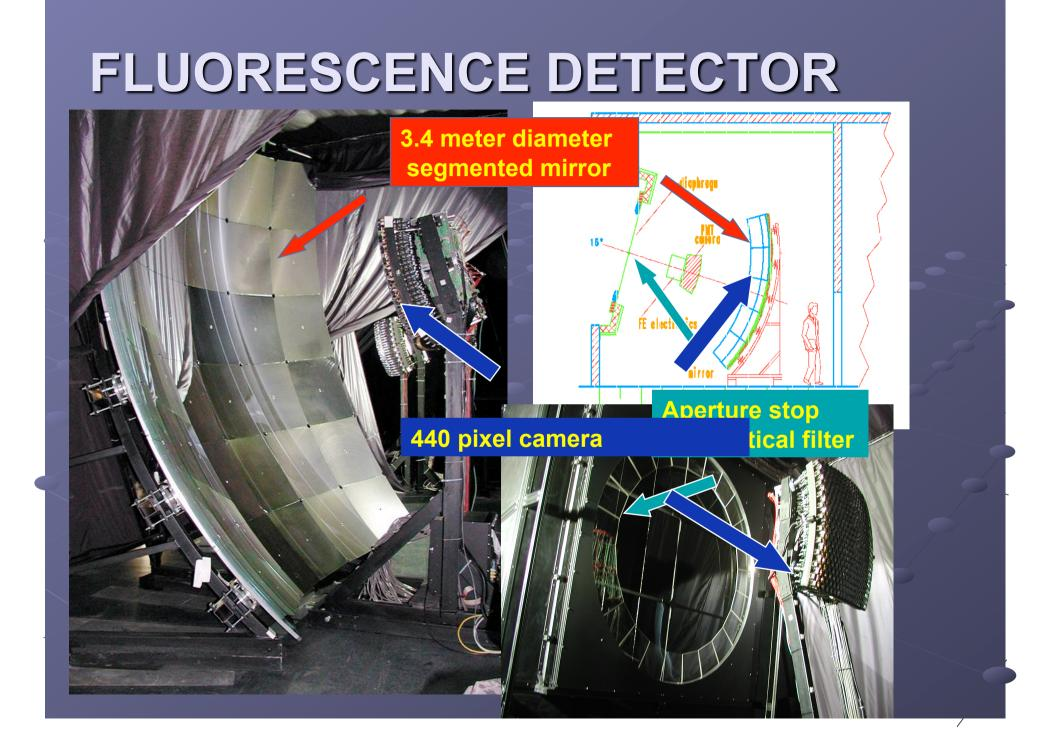
FLUORESCENCE DETECTOR

Shower ~ 90% electromagnetic
Ionization of nitrogen measured directly

Calorimetric energy measurement
Measure of shower development

FLUORESCENCE DETECTOR





ATMOSPHERIC MONITORING AND CALIBRATION

Absolute Calibration



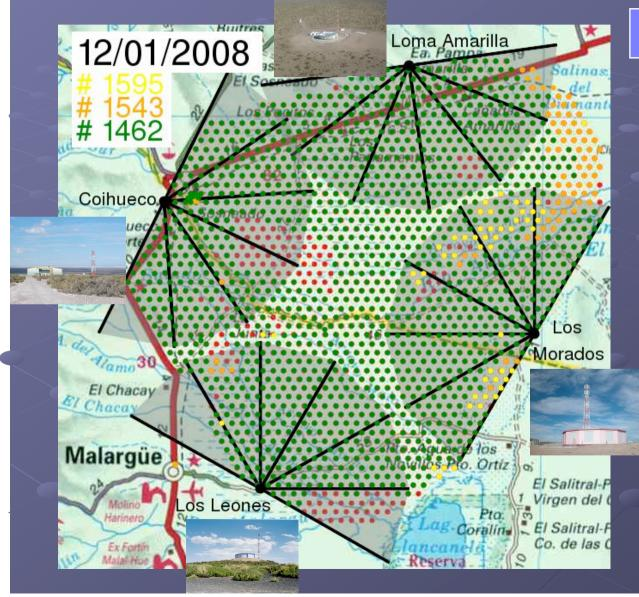
- Calibrated (movable) light sourcesCloud monitors
- Balloon sondes

Monitoring





SOUTHERN OBSERVATORY



HYBRID DETECTOR

SA

~ 1600 surface detectors

> World largest array

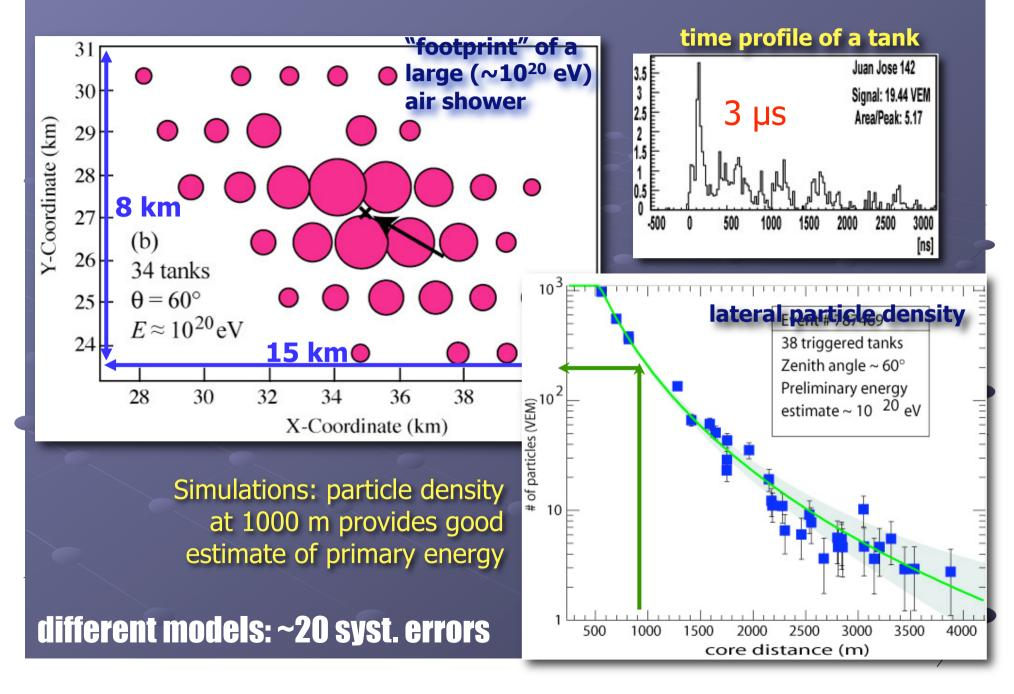
FD

4 fluorescence buildings with 6 telescopes each

SOUTHERN OBSERVATORY

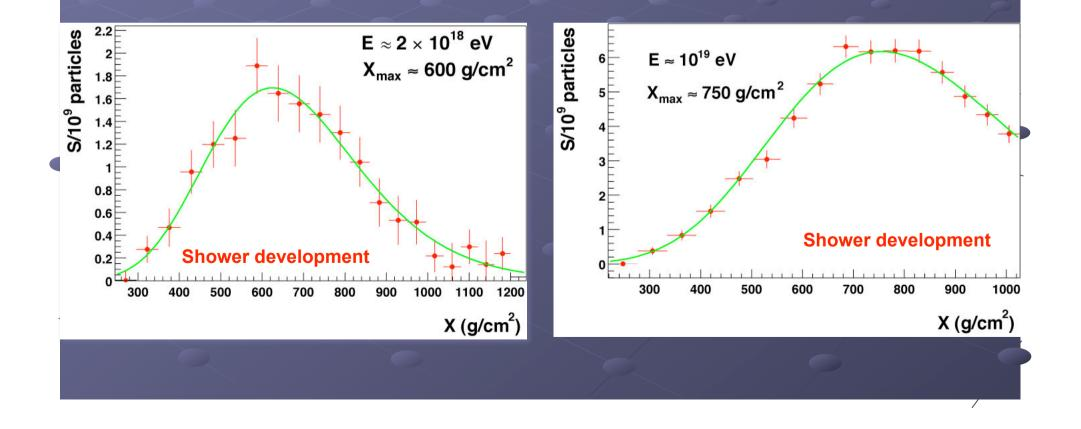


SD RECONSTRUCTION

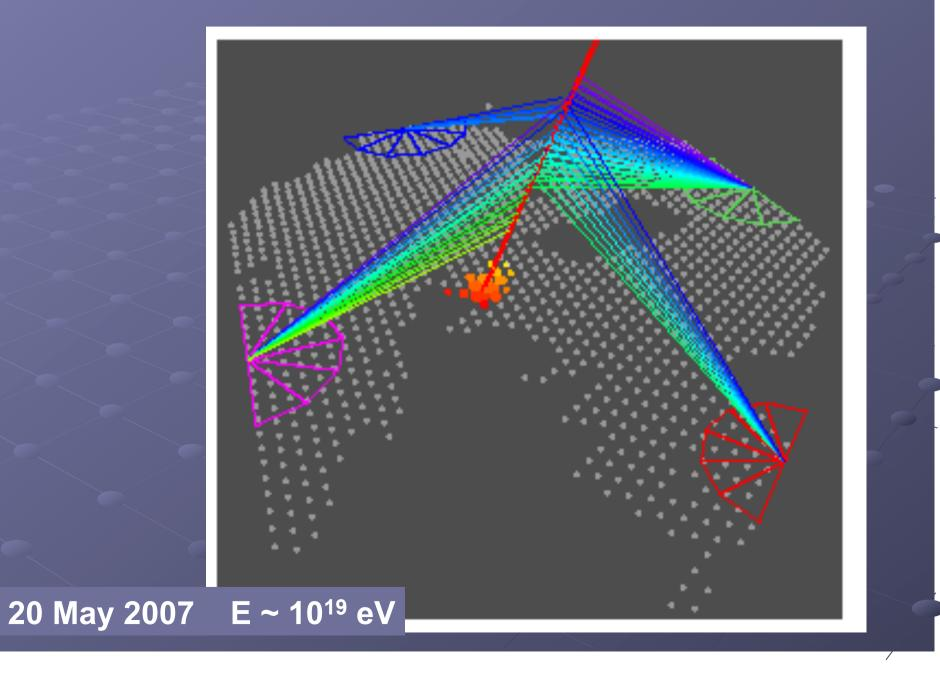


FD RECONSTRUCTION

 Fit with empirical formula of Gaisser-Hillas Calorimetric measurement of the energy.



STEREO HYBRID OBSERVATIONS



DATA SET

- Auger south : Lat -35.2° South, Long. 69.5° West, m.a.s.l. 1400 m
 - 154 surface array detectors and 2 FD sites in January 2004
 - 1388 surface array detectors and 4 FD sites in September 2007
- Over a million CR events recorded above about 0.2 EeV.
- Full acceptance above 3 EeV for zenith < 60°
- Data set : January 1st 2004 until August 31st 2007, 81 events
 - T5,
 - E > 40 EeV,
 - $\Theta < 60^{\circ}$
- Geometrical exposure $\alpha \sin[\theta]$ or rate $\alpha \sin^2[\theta]$. Array growth modulation or atmospheric effects < 1%.

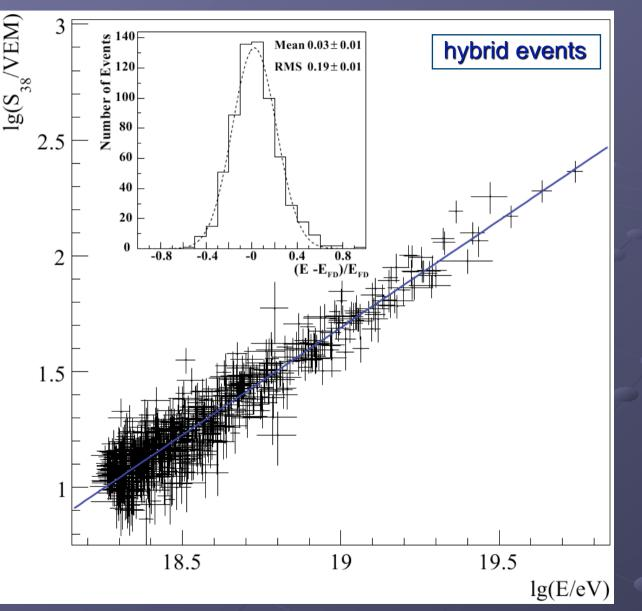
ENERGY DETERMINATION

The energy converter:

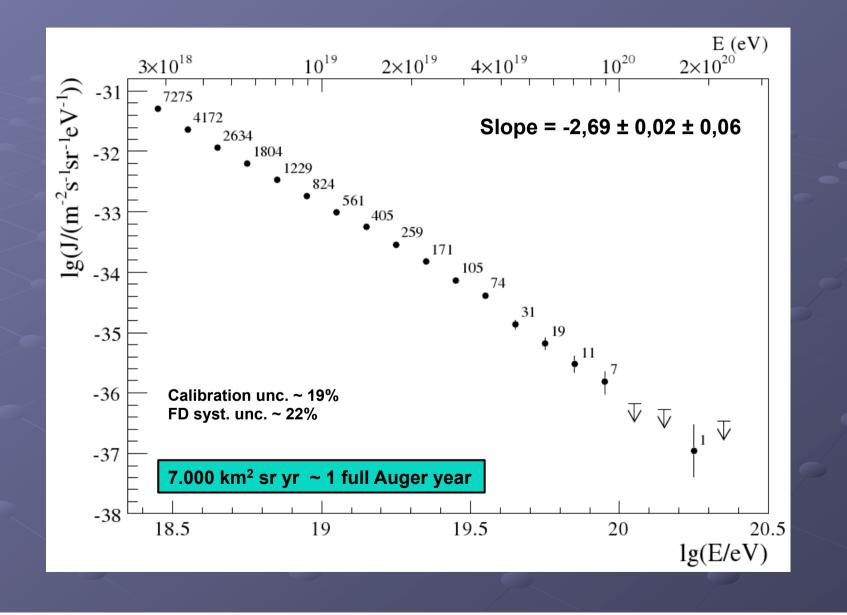
Compare ground parameter S₃₈ with the fluorescence detector energy.

Transfer the energy converter to the surface array only events.

Simulation not needed.

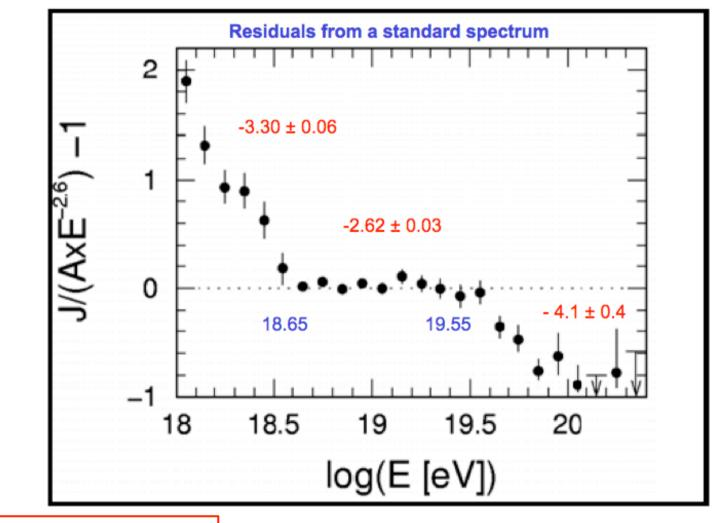


SPECTRUM - SD < 60°



7

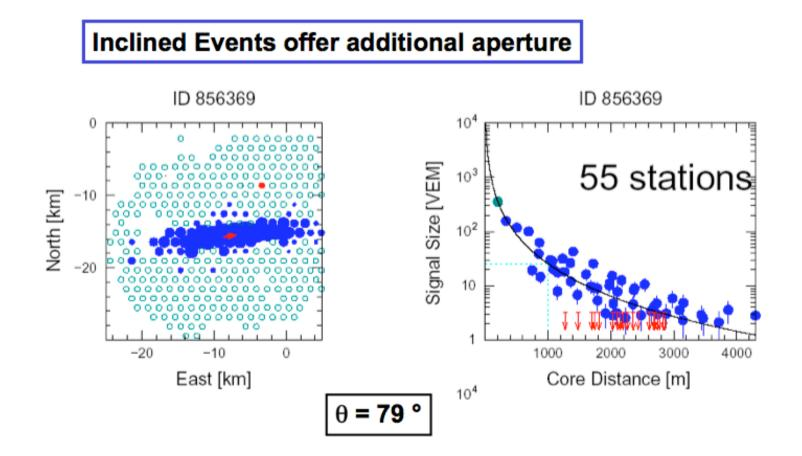
SPECTRUM



7

Subm. Phys. Rev. Lett.

INCLINED EVENT



Anisotropy search method

- Define a data set (adjusting minimum energy E)
- Define a tentative source catalog (adjusting catalog depth z)
- Count number of events k at less than angular distance ψ from a source (we call this a correlation)
- Calculate probability for such a number of correlations to occur by chance :

$$P(E, z, \psi) = \sum_{j=k}^{N(E)} {\binom{N(E)}{j}} p(z, \psi)^{j} (1 - p(z, \psi))^{N(E) - j}$$

where $P(E,z,\psi)$ is the cumulative binomial probability and $p(z,\psi)$ is the probability for a random CR seen by Auger (exposure weighted) to fall within ψ° of one of the sources in the catalog

Look for the minimum of $P(E,z,\psi)$ as a function of E, z and ψ .

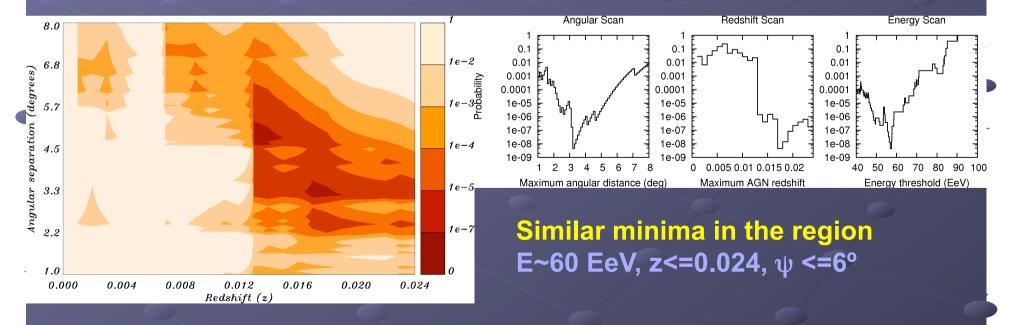
Full data set analysis (1.1.2004 – 31.8.2007) 81 events above 40 EeV

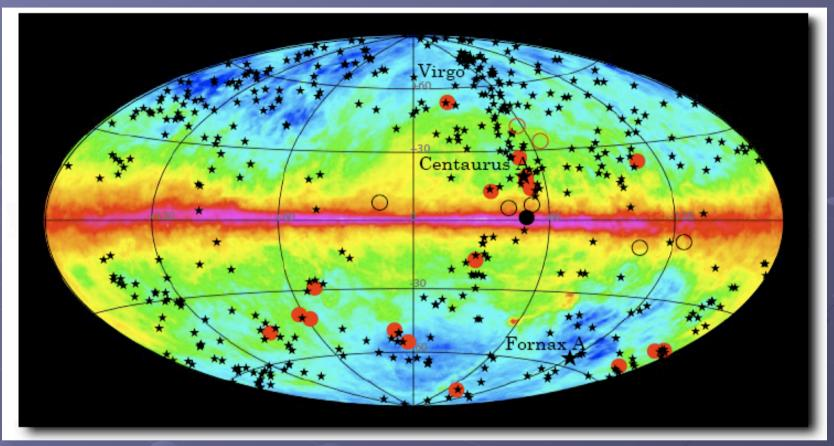
- Minimum :
 - E = 57 EeV
 - Z = 0.017
 - ψ = 3.2°

20 out of the 27 events selected correlate, 5.6 expected. $P = 5 \times 10^{-9}$

After penalization $P \sim 10^{-5}$ note that this is about:

10⁻³(exploratory) x 10⁻²(prescribed)





- The V-C catalog is likely to be incomplete near the Galactic plane also the Galactic magnetic field is stronger in the disk. Out of the 7 events out of the correlation, 5 are within 12° of the Galactic Plane.
- Cutting on the Galactic Plane (|b|<12°) the minimum reads :

P = 2×10^{-10} at E=57 EeV, z=0.017 and ψ =3.2°,

with 19 of of 21 events in correlation where 5 are expected

Short article published in Science **318** (2007) 938-943. Long article published in Astroparticle physic 29 (2008) 188-204.

Acceleration sites

- Can we say something about the sources?
 - They are not in the Milky Way
 - They are likely bottom up (astrophysical)
 - AGN are plausible acceleration sites
- More data are needed to identify the sources and their characteristics

CONCLUSIONS

It is just the beginning....

- Anisotropy of UHECR has been established at > 99% CL for the parameters E~60 EeV, D~100 Mpc, ψ ~4°
- Nature of the correlation and spectrum provides evidences for the 'GZK' effect and the hypothesis that the CR are dominantly protons from AGN within our 'GZK' horizon
- Sources could be other than AGN as long as they have similar spatial distributions
- Increased statistics (+Auger North) will allow source identification as well as measurements of MF along the line of sight and maybe some surprises....
- Recent results call for a much larger Auger North aperture (~ 20.000 km²) – design and proposal in preparation !

